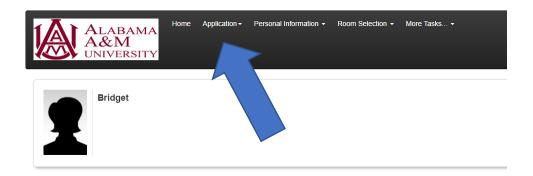
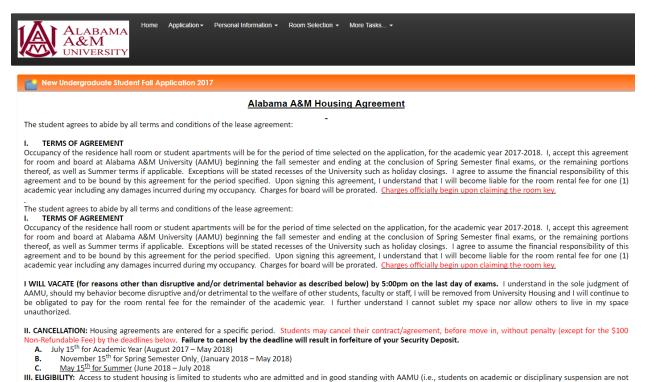
How To Apply For Housing at Alabama A&M University

STEP 1: Click on the Application Tab. If you are eligible to complete a housing application, you will see it in the list. Click on the application.

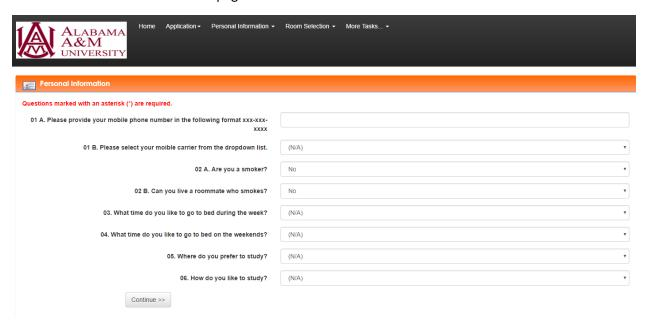


Step 2: Read your Housing Agreement and Sign Off at the end of the contract using your mouse to create your signature. If you are under the age of 18, you will be prompted to provide the information of your Parent/Guardian, and they will receive an e-mail. They will need to sign-off on the Housing Application Agreement. If your agreement is not completed you WILL NOT be able to move forward.

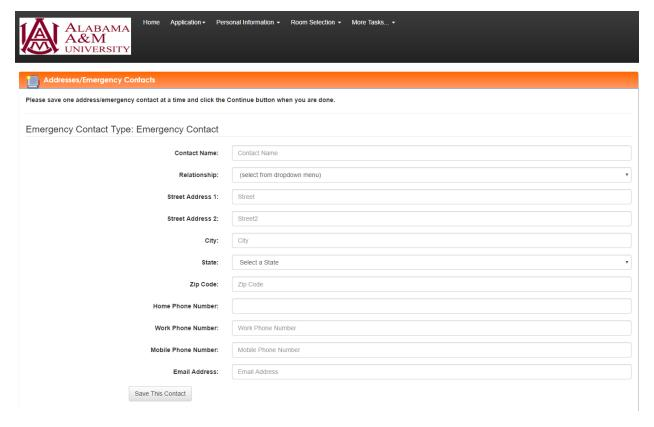


in good standing). Furthermore, as an additional eligibility requirement, students must be enrolled.

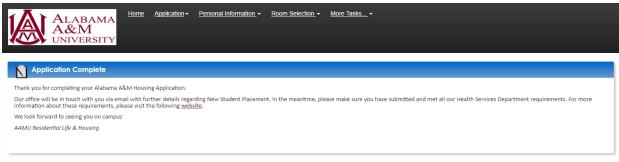
Step 3: Please complete all questions. This can assist in helping you find a roommate. Please make sure and hit continue at the end of the page.



Step 4: Please complete the emergency contact page. It is MANDATORY that you complete an Emergency Contact and the Parent/Guardian Contact. Hit Save This Contact under each contact before hitting CONTINUE at the end of the page.



Step 5: Application is complete. If you do not get to this page, your application is deemed incomplete and you WILL NOT be able to select a roommate or a room.



 $\ensuremath{\texttt{©}}$ Adirondack Solutions, Inc - The Housing Director Self-Service v4.1.3